Upper Payment Limits: Example Framework

October 23, 2023

Prescription Drug Affordability Board Staff



Agenda

• Key Decisions for Upper Payment Limit (UPL) Action Plan

- What drugs are most appropriate for UPLs?
- How do you set a UPL?
- How do you apply a UPL?



Determining which drugs to set UPLs for

- Should all drugs that the board determines cause an affordability challenge be subject to UPLs?
- If not, how should the board determine which are appropriate for UPLs?
 - Dealing with manufacturer market power
 - Dealing with Gross-to-Net Bubble
- Focusing on specific reasons may guide the methodology for setting the UPL



Dealing with Market Power

- Curbing monopoly pricing
- Discouraging collusion and promoting competition
- Discouraging anticompetitive behavior
- Key Point for setting UPLs: UPLs in this situation need to determine the fair payment amount for the product
 - Fairness can be based on value, budget, innovative incentive, or across payors



Dealing with Gross-to-Net Bubble

- Because of PBM-Insurer market power, they can make money while passing the costs on to patients
- **Key point**: UPLs can be used so that patients do not pay an unfairly large share of the net cost as out-of-pocket payments
- Example Proposal: The UPL should focus on the net cost of the drug and should not specifically target the gross-to-net bubble



Feedback from Board

- Board discussed that they would like to maintain the flexibility to address market power issues and issues related to the gross-to-net bubble
- Board generally agreed that the upper payment limit should focus on the net price of the drug



How to set UPLs

- Previous discussions on different frameworks focused on specific methodologies as if they were discrete choices
- It is possible to use different methods and frameworks in different circumstances
- Other countries have made decisions on how to set payment amounts in different situations



Lessons from Other Drug Payment Systems

- Often a 2-part assessment
 - Are there existing therapeutic alternatives?
 - If not, how do you calculate an appropriate amount?
 - If yes, is the drug an improvement over existing therapies?
 - If no, reference to existing therapies
 - If yes, set amount for the additional improvement



Unique Challenges for UPLs in Maryland

- UPLs have not been set in Maryland
- As a result, assessments based on comparators may still result in unaffordable drugs if the comparators are not affordable
- A potential value assessment-based framework must take that into account



Efficiency Frontier

- Compared price and effectiveness of drug with therapeutic alternatives
- Most useful if several (>2) treatment alternatives
- Pros: Can use disease-specific measurements of health benefits, no need to standardize across diseases
- Cons: Most effective when alternatives are priced affordably

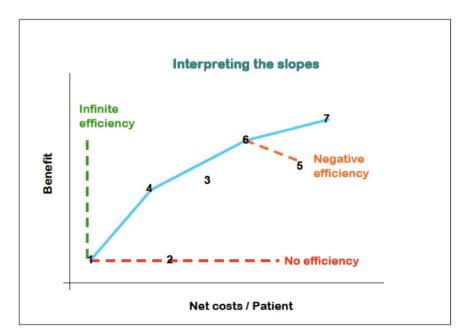


Figure 5: Interpreting the slopes of the theoretical efficiency frontier

The horizontal gradient (= 0°) indicates no efficiency (e.g. 2 versus 1) while the vertical gradient (= 90°) indicates infinite efficiency. Positive gradients (e.g. between points 6 and 7) reflect additional benefit for increased cost while negative gradients (e.g. between points 6 and 5) indicate less benefit yet more costs.



Initial Upper Payment Limit Benchmark

• Example Proposal: Staff conducts an analysis to develop a market basket of relevant pricing data points for the Board to consider when setting upper payment limits





Modifications After Assessment

- The result from the assessment can be altered based on other factors
 - Budget assessment: Is the total expected spending still too high after adjusting the the payment amount?
 - Rate of Return: Manufacturer information on whether there should be some increase in payment amount specific to the market to promote information
 - Penalties for anticompetitive behavior
 - Reductions in the UPL below the value assessment if manufacturers engage in anticompetitive behavior
- The resulting upper payment limit will set a maximum net amount for the prescription drug



Additional Questions to Consider

- Source of Data: Published literature? New real-world evidence? New randomized controlled trial evidence? Models?
- Who is conducting the analysis: Board Staff? Potential for expert input? Potential for manufacturers to submit information?
- Should data be Maryland-specific or can we extrapolate from other data including data from other countries?
- Example Proposal: Staff conducts an analysis of existing literature, but manufacturers can submit new information that is Maryland-specific



Board Feedback

- Board recommended against using a specific methodology, such as using efficiency frontiers, to suggest an upper payment limit
 - Board discussed that any specific methodology will have challenges and weaknesses, and may not work for all cases
- Board discussed that they want to be able to consider a range of data and factors as they recommend an upper payment limit



Implementing the UPL

- Current authority applies to state entities
- How to implement UPLs
 - Payment amount
 - Rebates
 - Charge-backs



Flow of the UPLs through Supply Chain

- The impact of UPLs across the supply chain is complex
 - CMS in the proposed MFN rule assumed payment limits to physicians would flow back through the supply chain and reduce manufacturer reimbursement
 - The current CMS negotiation process intends to use a retrospective refund model
- Other countries often regulate manufacturer prices, but also have regulations on mark-ups throughout the supply chain



Implementing UPLs as Payment Amount

- Upper payment limits can be the amount paid from the payor/PBM to entities that dispense or administer the drug to the patient (pharmacy)
- Clear mechanism, but unclear how it will impact the supply chain
- Pros:
 - Simple process
- Cons:
 - Unclear how the payments will flow through the supply chain



Implementing UPLs Through Rebates

- Upper payment limits can be applied use the existing rebate structure (i.e., payment from the manufacturer to the payor/PBM to achieve the upper payment limit)
- Pros:
 - Provides savings to the state with the least disruption to the supply chain
- Cons:
 - Does not broadly address the distortions in the prescription drug market that make the drugs unaffordable



Implementing UPLs Through Charge-backs

- Upper payment limits can be implemented through amount paid from the payor/PBM to the entity that dispenses or administers the drug to the patient (pharmacy), and then that entity (pharmacy) can recover a charge-back from the manufacturer for the difference between its acquisition cost and the upper payment limit
- Pros:
 - Clarifies how the upper payment limit will affect the supply chain
- Cons:
 - Complex process



UPLs for Government as a Payor (non-Medicaid)

- Likely initial process for upper payment limits
- State, county, and local governments have contracts with payors and pharmacy benefit managers to manage employee prescription drug benefits
- Payors managing the employee health benefits can use upper payment limits to achieve savings
- **Example Proposal:** Implement upper payment limits for employee health plans through rebates



UPLs and Medicaid

- Medicaid is a highly structured and regulated program that is a federal/state partnership
 - Medicaid Drug Rebate Program (MDRP) means that different drugs cause affordability challenges than in the commercial market
 - Patient cost share is less likely to be an issue in Medicaid
- **Example Proposal:** Medicaid should be a separate process from the commercial market, and should be implemented through additional supplemental rebates



UPLs and the Government as a Purchaser

- The state is a direct purchaser of drugs (e.g., state hospitals, corrections, public health)
- The drugs that cause affordability challenges for the state as a purchaser will likely be different than the drugs that cause challenges for the state as a payor
- **Example Proposal**: Explore charge-backs as mechanisms to implement upper payment limits for direct purchases



Board Feedback

- Board generally agreed with using rebates as a mechanism to implement upper payment limits for state and local governments
 - Board prioritized effective implementation
- Board emphasized that savings from upper payment limits must be passed on to the patient




Next Steps



- Board Meeting- November 27, 2023
 - Present Feedback from Stakeholder Council and Recommendations for Upper Payment Limit Action Plan
- Draft of Upper Payment Limit Action Plan







andrew.york@maryland.gov pdab.maryland.gov



Appendix



A STATE AND A STAT

take in the second stands in the

Canada

- Clinical effectiveness (Therapeutic Criteria Level: I-IV)
 - Primary: higher efficacy, reduction in adverse effects
 - Secondary: route of administration, compliance improvements, caregiver convenience, avoidance of disability, etc...
 - QALYs
- Cost effectiveness
 - Category I: high priority (12-month treatment > 150% GDP/capita or >\$12 million market size)
 - Category II: low priority
 - Market size
- Index pricing:
 - 7 (prior to 2022): France, Germany, Italy, Sweden, the UK, Switzerland, the U.S.
 - 11 (2022 onwards): took off Switzerland and the U.S., added Australia, Belgium, Japan, the Netherlands, Norway, Spain

MARYLAND Prescription Drug Affordability Board

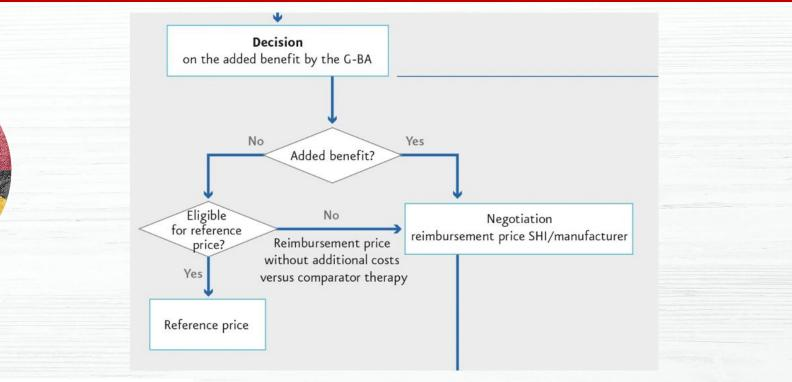
France

Transparency Commission Added Therapeutic Value (ASMR) Rating of New Drugs, 2009–2016

ASMR rank	ASMR I: Major improvement	ASMR II: Important improvement	ASMR III: Moderate improvement	ASMR IV: Minor improvement	ASMR V: No improvement
Annual average number of drugs	1.4	3.3	8	22	51
Pricing	By reference to prices in U.K., Germany, Italy, and Spain: Neither higher than the highest price nor lower than the lowest price.	By reference to prices in U.K., Germany, Italy, and Spain: Neither higher than the highest price nor lower than the lowest price.	By reference to prices in U.K., Germany, Italy, and Spain: Neither greater than the highest price nor lower than the lowest price.	Treatment costs cannot exceed the French price of the comparator.	5% to 10% lower than the French price of the comparator.



Germany



MARYLAND Prescription Drug Affordability Board

The second s

No cost per QALYs*

United Kingdom (NICE)

- Main Metric: cost per QALY

 - $|CER = \frac{Incremental cost}{Incremental QALY}$
- Threshold for cost effectiveness: € 20,000-30,000
 - ICER threshold around \$100,000-150,000 per QALY
- Modifiers: move QALY up or down
 - Severity of disease
- Healthcare perspective + Personal social services (caregiver)

